### **BOOKMARKS**







#### **INSTRUCTIONS**

Print this page out on a heavy weight paper. Using scissors, have an adult along the dashed lines. Before gluing, fold the bookmarks in half along the center line. Then glue the backside together.

For the best results pre-fold the paper before gluing.

### DOOR HANGER






#### **INSTRUCTIONS**

Print out both the front and back pages on a heavy weight paper such as a card stock. Using scissors, have an adult cut the shape out along the dashed lines. After both sides are cut out, carefully glue the blank sides together. Once the glue is dry, you may hang it on any door knob.










#### **INSTRUCTIONS**

- 1. Using a pair of scissors, carefully cut out each card.
- 2. Mix up the cards and lay them in rows, face down.
- 3. Set your timer and start the game.
- 4. Turn over any two cards, if the two cards match, keep them, if they don't match, turn them back over and remember what was on each card.
- 5. The game is over when all the cards have been matched.
- 6. The player that matches all the pairs in the quickest time wins.







































© DIS







